Dual Channel Function/Arbitrary Waveform Generators 4060 Series



The 4060 Series Dual Channel Function/Arbitrary Waveform Generators are capable of generating stable and precise sine, square, triangle, pulse, and arbitrary waveforms. With an easy-to-read color display and intuitive user interface with numeric keypad, these instruments offer plenty of features including linear/logarithmic sweep, built-in counter, extensive modulation and triggering capabilities, a continuously variable DC offset, and a high performance 14-bit, 500 MSa/s arbitrary waveform generator.

Easily create custom arbitrary waveforms using the included waveform editing software or use any of the 36 built-in predefined arbitrary waveforms. Up to 8 user-defined 512-kpt arbitrary waveforms and 24 user-defined 16-kpt arbitrary waveforms can be saved to the instrument. Additionally, the included LabVIEW[™] drivers allow users to conveniently load and save .CSV or text file data directly into the arb memory without having to use waveform editing software.

Extensive modulation capabilities include amplitude and frequency modulation (AM/FM), double sideband amplitude modulation (DSB-AM), amplitude and frequency shift keying (ASK/FSK), phase modulation (PM), and pulse width modulation (PWM).

The standard external 10 MHz reference clock input and output allows users to synchronize their instrument with another generator. This feature is typically not found in function generators at this price point. Additionally, the phase of both output channels can be synchronized conveniently with the push of a button.

These versatile function/arbitrary waveform generators are suitable for education and other applications that require high signal fidelity, a variety of modulation schemes, or arbitrary waveform generation capabilities.

Model	4063	4064	4065	
Sine frequency range	Ι μHz – 80 MHz	Ι μHz – 120 MHz	Ι μHz – 160 MHz	
Square frequency range	Ι μHz – 40 MHz	Ι μHz –	50 MHz	


Features & Benefits

- 14-bit, 500 MSa/s, 512k point (Ch2 only) arbitrary waveform generator
- Two independent channels with one-button synchronization
- Generate sine waves up to 160 MHz
- Large 4.3-inch LCD color display
- Linear and logarithmic sweep
- AM/DSB-AM/ASK/FM/FSK/PM/PWM modulation functions
- Variable DC offset
- Adjustable duty cycle
- Internal/external triggering
- Gate and burst mode
- 36 built-in predefined arbitrary waveforms
- Store/recall up to 10 instrument settings and 32 user-defined arbitrary waveforms
- (8 x 512 kpts, 24 x 16 kpts)
- Built-in counter
- USB device port (USBTMC-compliant) and front panel USB host port
- GPIB connectivity with optional USB-to-GPIB adapter
- Arbitrary waveform editing software included
- Short circuit output protection
- LabVIEW[™] drivers available



Dual Channel Function/Arbitrary Waveform Generators 4060 Series


Front panel



Intuitive user interface


Easily adjust all waveform parameters using the intuitive menu-driven front panel keypad with dedicated channel selection keys, numeric keypad, and rotary control knob. Connect your USB flash drive to the USB host port to quickly save and recall instrument settings and waveforms.

Rear panel



Flexible operation

Dual channel output



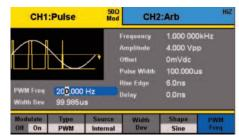
Save time with the 4060 Series' two independent channels to output synchronous signals. With a push of a button, all waveform parameters can be quickly copied between channels to set up identical output signals. Phase between channels can also be adjusted from the front panel.

Arbitrary waveform generation

CH1:	Arb		50Ω		CH2	:Sine		Hi2	
	-								
ExpFall	ExpR	ExpRise		LogFall		LogRise		Sqrt	
X^2	Sin	Sinc		Gaussian		Diorentz		Haversine	
Lorentz	Gaus	puls	Gmor	nopuls					
		_	_		_		_	_	
Common	Math	Pr	oject	Winfe		Done		Cancel	

All models in the 4060 series provide non-volatile memory to create, store, and recall up to 24 different 16-kpt arbitrary waveforms and up to 8 different 512-kpt arbitrary waveforms. Users can also output any of the 36 built-in predefined arbitrary waveforms.

Wide variety of modulation schemes



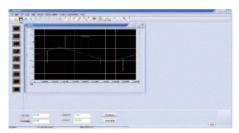
These instruments are capable of many different types of modulation for various applications. Modulate your waveforms with AM, DSB-AM, FM, PM, ASK, FSK, and PWM modulation schemes.

Synchronization and external triggering



Use the external 10 MHz clock input and output to synchronize your signals to a master time base. The Sync output generates a TTL pulse for synchronization to a channel's frequency. An external trigger BNC connector is also available for inputting or generating a trigger signal.

Generate waveforms with ease



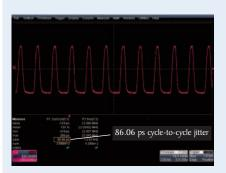
The provided waveform editing software can be used to create point-by-point arbitrary waveforms via freehand or waveform math functions. A standard USB interface on the rear panel allows users to easily interface with a PC to load these arbitrary waveforms into the instrument. The front panel also offers a convenient USB host port for connecting your USB flash drive to save/recall instrument settings and waveforms.

Easy-to-read color display

CH1:Sine		HIZ	CH	CH2:Square	
		• 0 •	requency Amplitude Miset Phase Duty	100mVpp 0mVdc 0.0 ° 50.0 %	
Frequency Period	Amplitude HighLevel	Offset LowLevel	Phase	Duty	

Large 4.3" color display shows the currently selected channel and all relevant parameters.

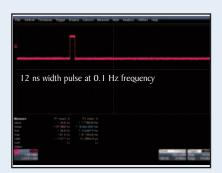
Advanced pulse generator



For applications requiring high signal integrity and edge stability, the 4060 Series can generate pulses with a low cycle-to-cycle jitter of < 100 ps.



Capable of setting edge times within a large range, the 4060 Series can generate pulses with minimum rise/fall times of 6 ns and maximum rise/fall times of 6 seconds.



Unlike traditional DDS generators, the 4060 Series has the capability to output a rapid pulse at very low frequencies. Duty cycle can be set to as low as 0.0001%.

Dual Channel Function/Arbitrary Waveform Generators 4060 Series

Specifications

Model	4063	4064	4065		
Channels		2			
Frequency Characteristics					
Sine	Ι μHz – 80 MHz	Ι μHz – 120 MHz	Ι μHz – 160 MHz		
Square	$I \mu Hz - 40 MHz$	I μHz – 5	50 MHz		
Triangle, Ramp		ι μHz – 4 MHz			
Pulse	Ι μHz – 20 MHz	1 μHz – 30 MHz	l μHz – 40 MHz		
Gaussian Noise (-3 dB)		, 100 MHz			
Arbitrary	Ι μHz – 20 MHz	I μHz – 30 MHz	Ι μHz – 40 MHz		
Accuracy		$\pm 2 \text{ ppm} (1 \text{ year})$	- p		
Resolution		1 μHz			
Arbitrary Characteristics		i priz			
Built-in Waveforms		36			
Waveform Length	Chlil	6,000 points, Ch2: 512,000 or 16,000	points		
6	Ciri. I	14 bits	points		
Vertical Resolution					
Sampling Rate		500 MSa/s			
Minimum Rise/Fall Time		6 ns (typical)			
Jitter (pk-pk)		2 ns (typical)	r		
Non-volatile Memory Storage	8 x 512 kpts waveforms and 24 x16 kpts waveforms				
Output Characteristics					
Amplitude Range (into 50 Ω)	I mVpp – 10 Vpp, ≤ 40 MHz I mVpp – 5 Vpp, ≤ 100 MHz I mVpp – 1.5 Vpp, ≤ 160 MHz				
Amplitude Resolution		up to 4 digits			
Amplitude Accuracy (100 kHz)		± (0.3 dBm + 1 mVpp)			
Amplitude Flatness (relative to 100 kHz Sine, 1 Vpp)	$\leq 10 \text{ MHz} \pm 0.2 \text{ dB}$ $\leq 80 \text{ MHz} \pm 0.5 \text{ dB}$ $\leq 160 \text{ MHz} \pm 0.8 \text{ dB}$				
Cross Talk	< -65 dBc				
Offset Range (DC)	\pm 5 V into 50 Ω \pm 10 V into open circuit				
Offset Resolution		up to 4 digits			
Offset Accuracy	:	\pm (offset setting value x 1% + 1 mV)			
Output Impedance	50 Ω, high impedance				
Output Protection	short-circuit protection				
Waveform Characteristics		protocilon			
Harmonic Distortion (Sine)	DC – 1 MHz, < -54 dBc 1 MHz – 10 MHz, < -46 dBc 10 MHz – 100 MHz, < - 35 dBc 100 MHz – 160 MHz, < -26 dBc				
Total Harmonic Distortion (Sine)	DC - 20 kHz = 100 kmz, < 20 duc				
Spurious (non-harmonic)	DC – 1 MHz, < -70 dBc 1 MHz – 10 MHz, < -65 dBc				
Phase Noise	100 kHz offset, - 116 dBc/Hz (typical)				
Rise/Fall Time (Square)	$< 8 \text{ ns} (10\% - 90\%) \text{ at full amplitude into 50 }\Omega$				
Variable Duty Cycle (Square)	20% - 80% to 10 MHz 40% - 60% to 40 MHz 50% > 50 MHz				
Asymmetry (50% duty cycle)	1% of period + 5 ns (typical, 1 kHz, 1 Vpp)				
Jitter (Square)		100 ps rms (typical)			
Ramp Symmetry		0% - 100%			
Linearity (Triangle, Ramp at 1 kHz, 1 Vpp, 100% Symmetry)		< 0.1% of peak output (typical)			

Dual Channel Function/Arbitrary Waveform Generators 4060 Series

Model	4063, 4064 & 4065
Pulse	
Pulse Width	12 ns minimum, 100 ps resolution, 1,000,000 s max
Rise/Fall Time	$6ns - 6s^{(1)}$, 100 ps resolution
Duty Cycle Range	0.0001 % to 99.9999 %
Overshoot	< 3%
Jitter (pk-pk)	< 100 ps rms (typical)
Burst	
Waveform	sine, square, ramp, pulse, arbitrary (except DC)
Туре	cycle (1 - 1,000,000 cycles), infinite, gated
Start/Stop Phase	0 ° - 360 °
Internal Period	$1 \mu s - 1000 s \pm 1\%$
Gated Source	external trigger
Trigger Source	internal, external, manual
Phase Offset	
Range	-360 ° – 360 °
Resolution	0.1 °
Trigger Characteristics	·
Trigger Input	
Input Level	TTL compatible
Slope	rising or falling, selectable
Pulse Width	> 50 ns
Input Impedance	$>$ 5 k Ω , DC coupling
Maximum Frequency	I MHz
Input Latency	< 380 ns
Trigger Output	
Voltage Level	TTL compatible
Pulse Width	> 60 ns (typical)
Output Impedance	50 Ω (typical)
Maximum Frequency	I MHz
AM, FM & PM Modulatio	n Characteristics
Carrier	sine, square, ramp, arbitrary (except DC)
Source	internal, external
Modulation Waveform	sine, square, ramp, noise, arbitrary (1 mHz – 50 kHz)
AM Modulation Depth	0% - 120%, 0.1% resolution
FM Frequency Deviation	0 - 0.5 x bandwidth, 1 mHz resolution
PM Phase Deviation	$0 - 360^{\circ}$, 0.1 $^{\circ}$ resolution
ASK & FSK Modulation C	haracteristics
Carrier	sine, square, ramp, arbitrary (except DC)
Source	internal, external
Modulation Waveform	50% duty cycle square waveform (1 mHz – 1 MHz)
DSB-AM Modulation Cha	racteristics
Carrier	sine, square, ramp, arbitrary (except DC)
Source	internal, external
Modulation Waveform	sine, square, ramp, noise, arbitrary (1 mHz - 50 kHz)
PWM Modulation Charac	teristics
Source	internal, external
Modulation Waveform	sine, square, ramp, arbitrary (except DC)
External Modulation	-5 V to $+5$ V (max. width deviation)
Duty Cycle	l mHz – 50 kHz
Modulating Frequency	

(1) depending on pulse width

Sweep Characteristics			
Waveforms	sine, square, ramp, arbitrary (except DC)		
Sweep Shape	linear or logarithmic, up or down		
Sweep Time	$1 \text{ ms} - 500 \text{ s} \pm 0.1\%$		
Sweep Trigger	internal, external, manual		
Inputs and Outputs			
Output Impedance	50 Ω , high impedance		
	TTL compatible		
Sync Out	> 50 ns width, not adjustable		
5	50 $Ω$ (typical) output impedance 10 MHz max. frequency		
	± 5 V for 100% modulation		
Modulation In	$> 10 \ k\Omega$ input impedance		
	max. voltage input: + 5 V		
	Frequency Range: 10 MHz ± 1 kHz		
External Clock In	Min. Voltage Input: 2.3 V		
Federate Classic Out	Frequency: 10 MHz		
External Clock Out	Voltage Level: >1 Vpp		
Evet Trig/Cata/FEV/Puret	TTL compatible		
Ext Trig/Gate/FSK/Burst	max. voltage input: + 5 V		
Frequency Counter			
Measurement	frequency, period, positive/negative pulse width,		
Wicasurement	duty cycle		
Measurement Range	100 mHz – 200 MHz		
Frequency Resolution	6 bits		
Voltage Range (non-modu	ated signal)		
	DC offset range: ± 1.5 VDC		
DC Coupling	100 mHz - 100 MHz, 50 mVrms - ± 2.5 V		
	100 MHz – 200 MHz, 100 mVrms - ± 2.5 V		
AC Coupling	1 Hz – 200 MHz, 100 mVrms – 5 Vpp		
Pulse Width/Duty Cycle	50 mVrms – 5 Vpp		
Voltage Range			
Input Impedance	ΙΜΩ		
Coupling	AC, DC		
Trigger Level Range	-3 V to +1.8 V		
Environmental and Safe			
Temperature	operating: 32 °F – 104 °F (0 °C – 40 °C) storage: -4 °F – 140 °F (-20 °C – 60 °C)		
Humidity	< 95° F (< 35 °C), ≤ 90 % RH 95 °F – 104 °F (35 °C – 40 °C), ≤ 60 % RH		
Altitude	operating: below 9,842 ft (3,000 m)		
/ undee	storage: below 49,212 ft (15,000 m)		
Electromagnetic Compatibility	EMC Directive 2004/108/EC, EN61326:2006, EN61000-3-2:2006+A2:2009, EN61000-3-3:2008		
Safety	low voltage directive 2006/95/EC, EN61010-1:2001, EN61010-031:2002+A1:2008		
General			
Display	4.3" TFT-LCD display, 480 x 272		
Interfaces	USBTMC (standard), GPIB (optional), USB host port		
Storage Memory	10 instrument settings, 32 arbitrary waveforms		
AC Input	100 – 240 VAC ± 10%, 50 / 60 Hz ± 5%		
	100 – 120 VAC ± 10%, 45 – 440 Hz		
Power Consumption	30 W max.		
D: : (11 D)	10.3" x 4.1" x 13.5" (261 x 105 x 344 mm)		
Dimensions (W x H x D)	6.1 lbs (2.8 kg)		
Weight	0.1 IDS (2.8 Kg)		
	-		
	Three-Year Warranty		
	Three-Year Warranty Getting started manual, full instruction manual on CD, AC power cord, USB type A-to-type B cable, certificate		
Weight	Three-Year Warranty Getting started manual, full instruction manual on CD,		